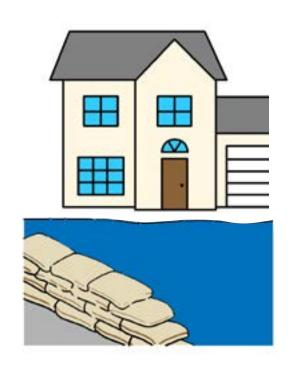




After a flood or storm. Your clean up.







What this book is about

Your house can be damaged by flood.

This book tells you how to

- stay safe
- fix your house
- clean up outside.

The Information in this book is general. It has good ideas for cleaning up. It may **not** always be right for you.

Think about what is best for you. you can ask

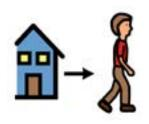
- your family
- your friends
- a Red Cross worker.

What is in this book.

Page number

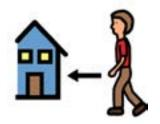
Look after yourself

3



Leaving your house

5



When you can go home

6



Your safety

10



Insurance

16





Fix your house

19



Dry your house

21



Clean up

23




Look after yourself

After a flood or storm you can

- get hurt
- lose your house
- lose people you love

or

 see bad things. For example, other people get hurt.



You will have different feelings.

It is ok to have these feelings. You can feel

- angry
- happy

or

• scared.

This is normal.





• eat healthy food



• exercise



• get lots of sleep

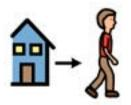


• talk to people about what has happened.



For more information read

After an emergency. Look after yourself book.



Leaving your house



You may have to leave your house.

You must lock all the

doors


and

• windows.



You may need help.

Ask people who live near you.



Phone your

• friends

and

• family.

Tell them you are safe.



When you can go home

Go home when

- the emergency service say it is safe
 and
- you feel ready. For example,
 - you feel safe in your house
 - you are ready to clean your house.



Ask

• friends

or

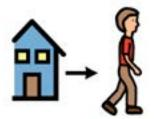
• family

to go back home with you.

They can help check your home is safe.



But



Leave your house straight away if you

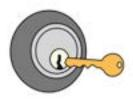
- smell gas
- smell something burning
- see sparks
- hear a hissing sound. This can be a gas leak.

Leave your house **straight away** if your

• floors sag

or

• ceilings sag.




Lock all the doors and windows.

Before you go home



You need to get

food that will **not** go off.
 For example, food in a can



clean drinking water.

For example, a lot of water bottles



• your medicine.

For example, get a new script filled at the chemist




- torch
- batteries



• petrol for your car



• cash from the bank.



Your safety



Wash your hands **before** you

- eat
- drink

and

• smoke.

Use hand wash to kill germs.



Keep children away when you clean.



Some roads will have water on them.

Do **not** walk or drive on these roads.



Drink bottled water. Tap water can be dirty.



You may need to wee or poo on the ground.

Dig a small hole with a spade.

Cover this with dirt straight away.



Wear safe clothing. For example,

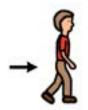
- boots
- long pants
- long sleeve shirt
- eye protection
- gloves.



Things to look out for



Power lines on the ground.



You must

- walk away
- tell the emergency service.



Sharp objects. For example,

- glass
- tin
- nails.



Branches that fall off trees.

Safety at your house



Your house may not be safe. For example,

- roof damage
- cracks in the wall.



Do **not** go in to your house.

Ask a building inspector to have a look.



Do **not** use electrical things.

For example,

- vacuum cleaner
- washer
- fridge



• drill

• chainsaw.



Do **not** use

- water
- gas

or

• electricity.

Get an electrician or plumber to check your items are safe



Inside your house do **not** use

- petrol
- diesel
- gas. For example, for a
 - generator

or

- barbeque.



Danger. The gas can kill you.



Insurance

Your insurance company may give you money if something is

- lost
- stolen

or

• broken.

To get money from your insurance you need to

- 1 take photos of the damage
- 2 tell your insurance company about the damage
- 3 ask the insurance company to come and look



Keep things that are broken or **not** safe.

Things from inside your house. For example

- chairs
- stereo
- dishes.

Things from outside your house. For example

- bike
- outdoor furniture
- lawn mower.

Your insurance company will want to see them.

You can keep a pile in your yard.



You may **not** get money from your insurance.

Talk to your council.




You may **not** have insurance.

Talk to your council.





Fix your house



When to get a tradesperson

You must talk to your insurance company first.

Ask your insurance company

- Will you pay for the work?
- When can you start to fix my house?



A tradesperson can fix your house. For example,

- roof damage
- a broken window.

You can get a

- builder
- plumber
- electrician
- window glazier.



Ask the tradesperson to write down how much the work will cost.





Your tradesperson must have a work license.



Build again

You may need to build your house again.

You need to talk to your council.



Dry your house

Water may come inside your house.

You need to dry your house.



Take wet things outside.

For example,

mats

and

• carpet.



Hose out mud.



Open

windows

and

• doors.



Water can get under your house.

A plumber can pump the water out.



Dry each room with a heater

Use **only** 1 heater in **each** room.



Clean up

Wait for your water company to say your water is safe. Then you can clean

• inside your house

and

• outside your house.

This part of the book has information about how to clean inside your house.

For example, there are ideas to clean

- clothes
- bedding
- books
- papers
- CD's.



Clean inside your house



Your clean up kit.

You need a

- mop
- bucket
- broom
- cleaning product. For example,
 - laundry soap
 - detergent



- disinfectant. This kills germs. For example,
 - 1 quarter of a cup of bleach
 mixed with
 - 4 litres of water.




- rubber gloves
- face mask.



Use 2 buckets

- 1 Put clean water in bucket 1.
- 2 Put clean water andcleaning product in bucket 2.
- 3 Rinse you mop in bucket 1.
- 4 Dip your mop back into bucket 2.



Danger. Bleach is a strong chemical.

You must read the label.



Clean everything more than 1 time.



You can clean some things by yourself.

For example,

- inside walls
- windows
- dishes
- furniture. For example,
 - chairs

and

tables.



You need a professional cleaner to fix

- couches
- some wood furniture.



Throw out



• food

and

• drink

that has been touched by water.



This includes food in a can.

You **must** read the label.



You need to

• take photos.



• know how much each broken thing costs.



Keep things that are broken or **not** safe.

Your insurance company will want to see them.

Keep a pile in your yard.



Ask your **insurance** company for money to replace them.



Clean your clothes Clean your bedding





1 Check your washing machine is safe.

If you can

drink your water

and

• the sewer works

your washing machine will be ok.

2 Clean the inside of your washing machine



Use hot water with disinfectant. Disinfectant kills germs



• Do **not** put clothes in the machine



Turn your washing machine on.
 Do a full wash cycle.



3 Shake out dirt from clothes or sheets.

4 Hose off mud.



- 5 Use disinfectant.
- Some clothes can be cleaned with bleach.
 Bleach kills germs.

Use hot water with bleach.





- Some clothes can **not** be bleached. Use
 - normal clothes washing cleanerand
 - pine oil cleaner. You can get this from the supermarket



Some clothes tags say dry clean only.

For example, a

leather jacket

or

• silk dress.

Take these clothes to a dry cleaner.









Clean other items


- Books
- Important papers
- Photos
- CD's
- DVD's.

You can

• get a professional to clean them

or

• clean them yourself.



Clean books




You may **not** be able to clean your books straight away.

1 Rinse your books.



2 Put your books in a zip lock bag.



3 Put your books in the freezer.

4 Clean your books later.



Dry your books

- 1 Use a hairdryer.
- 2 Dry each page straight away.The pages may still stick together.
- 3 Dry the book some more.



Some books smell after they dry.

Put these books in a cool and dry place.

The books may still smell.

- 1 Put the books in a box. Leave the lid off.
- 2 Put the box in a bigger box.
- 3 Also put baking soda in the big box.
- 4 Put a lid on the big box.
- 5 Leave for about 3 days.



Important papers

For example, your

- birth certificate
- marriage certificate
- will.



1 Rinse your papers.



2 Put your papers in a zip lock bag.



3 Put your papers in the freezer.



4 Clean your papers later.



Dry your papers

1 Use a hairdryer.



2 Dry each paper straight away.



3 Photocopy your papers.



Clean your photos



Do not let your photos dry out.

They will stick together.

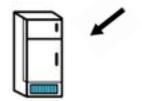


You may not be able to clean your photos straight away.

1 Put a piece of wax paper between each photo.



2 Put the photos in a zip lock bag.



3 Put the photos in the freezer.

4 Clean the photos later.



Clean your photos

- 1 Put the photos in a tub of cold water.
- 2 Shake the tub.

This will shake the dirt off the photos.



Dry your photos.

1 Lay the photos on a paper towel.

2 Put the photos face up.



3 Do not wipe the front of the photo.



Clean CDs and DVDs

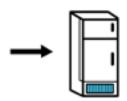
You may not be able to clean your CDs or DVDs straight away.



1 Rinse your CDs or DVDs



2 Put your CDs or DVDs in a zip lock bag



3 Put your CDs or DVDs in the fridge

4 Clean your CDs or DVDs later.





To dry your CDs or DVDs

- 1 Take the disk to a computer shop.
- 2 A computer shop can copy your CDs or DVDs onto another disk.



Clean up outside your house



You need to

take photos



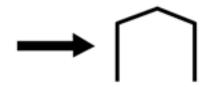
• know how much each broken thing costs.



Remember

You can ask your insurance company for money to replace your things.

Go to page 22 to read about insurance.



How to clean outside walls

Use

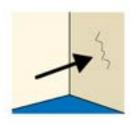
- water
- cleaning product.



Use a soft brush for wood walls.



Use a hard brush for brick walls.



There may be some small cracks.

This is ok. Bricks are strong.

If you are worried call a building planner.



Your barbecue

Ask a plumber to check the gas on your barbeque.

Wash your barbeque with

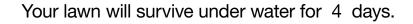
disinfectant



hot water.



Your lawn



Hose salt water off your lawn. You may need to get new lawn if there is 1 inch of mud.

Talk to your garden store about new lawn.

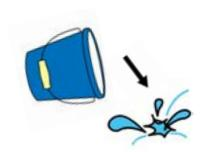


Stop Mosquitoes



Mosquitoes like lots of water.

You may get lots of mosquitoes in your yard.

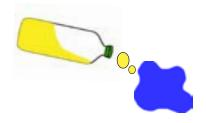


To stop mosquitoes

Tip water out of

- buckets
- pots
- tyres.

or



tip cooking oil on the water.



Drain your

• gutters

and

• ditches.



Talk to your council about how to stop them.



Keep a pile in your yard.

Call your council. They can

- give you ideas about how to clean your yard
- tell you how to throw out paint and poison
- remove branches
- remove dead animals
- take your rubbish.

This book is in Easy English.

The Communication Resource Centre Scope wrote the Easy English. August 2012. Phone 9843 2000. www.scopevic. org.au

Call the Australian Red Cross to see the original book.

Cleaning up after an emergency. October 2009.

Permission from Mayer Johnson has been granted to use the Picture Communication Symbols

© 1981 - 2012 by Mayer-Johnson LLC. All Rights Reserved Worldwide.

Photo Symbols said Scope can use Photo symbols 1991 - 2012.

Microsoft Word Clipart 2003.

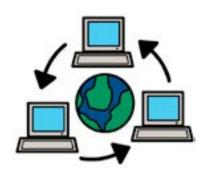


More information



Phone

ACT 02 6234 7600 NSW 02 9229 4111 03 6235 6077 **TAS** VIC 03 8327 7700 WA 08 9225 8888 NT 08 8924 3900 QLD 1300 55 44 19 SA 08 8100 4500



Website www.redcross.org.au

ACT

Cnr Hindmarsh Drive and Palmer Street, Garran ACT 2605 Tel 02 6234 7600 Fax 02 6206 6050

NSW

464 Kent Street, Sydney NSW 2000 Tel 02 9229 4111 Fax 02 9229 4244

TAS

40 Melville Street, Hobart TAS 7000 Tel 03 6235 6077 Fax 03 6231 1250

VIC

23-47 Villiers Street, North Melbourne VIC 3051 Tel 03 8327 7700 Fax 03 8327 7711

WA

110 Goderich Street, East Perth WA 6004 Tel 08 9225 8888 Fax 08 9325 5112

NT

Cnr Lambell Terrace and Schultze Street, Larrakeyah NT 0820 Tel 08 8924 3900 Fax 08 8924 3909

QLD

49 Park Road, Milton QLD 4064 Tel 1300 55 44 19 Fax 07 3367 7444

SA

207-217 Wakefield Street, Adelaide SA Tel 08 8100 4500 Fax 08 8100 4501

National Office

155 Pelham Street, Carlton VIC 3053 Tel +61 3 9345 1800 Fax +61 3 9348 2513

www.redcross.org.au